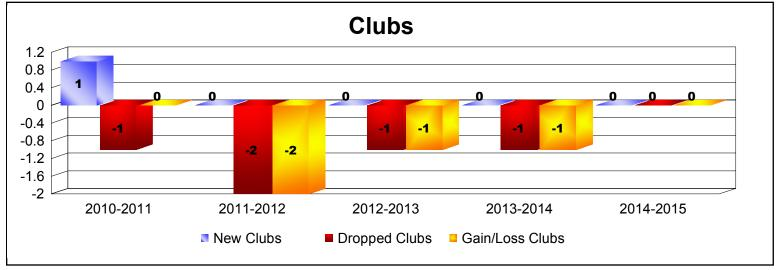
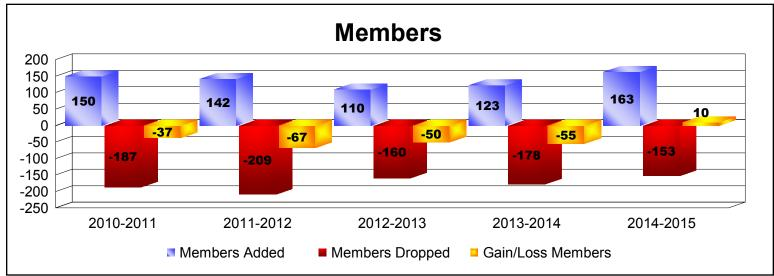
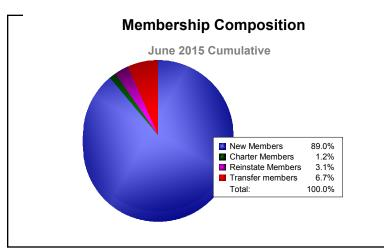
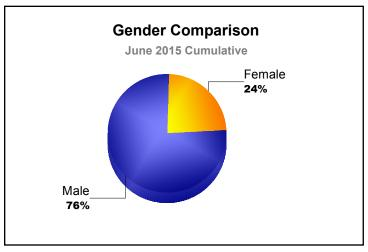
District 5M 5 As of June 2015 Cumulative

Year	New Clubs	Dropped Clubs	Gain/ Loss Clubs	New Members	Charter Members	Reinstate Members	Transfer Members	Total Member Added	Total Members Dropped	Gain/ Loss Members
2010-2011	1	-1	0	87	20	19	24	150	-187	-37
2011-2012	0	-2	-2	120	2	4	16	142	-209	-67
2012-2013	0	-1	-1	92	1	5	12	110	-160	-50
2013-2014	0	-1	-1	113	0	4	6	123	-178	-55
2014-2015	0	0	0	145	2	5	11	163	-153	10
Average	0	-1	-1	111	5	7	14	138	-177	-40









MBR0065 Page 1 of 1 7/23/2015 9:07:22AM